Community-specific modifications are essential for objective assessment of maternal dietary intake – Pune Maternal Nutrition Study

S Rao^{1,*}, AN Kanade¹, SR Joshi¹ and CS Yajnik²

¹Biometry and Nutrition Group, Agharkar Research Institute, G.G. Agarkar Road, Pune 411 004, India:

Submitted 19 March 2008: Accepted 4 November 2008

Abstract

Objective: To introduce community-specific modifications in the conventional 24 h recall method for objectively estimating maternal dietary intake and validate it with a reference method.

Design: A modified 24 h recall method was developed with the visit of trained local girls at the subject's home to weigh portion sizes at each mealtime over the 24 h recall period. This was validated with the reference method in which weighed records of the foods consumed were obtained and their laboratory analysis was done to obtain nutrient intakes.

Setting: Rural areas located 40-50 km from Pune City, India.

Subjects: Forty-one pregnant women participated willingly.

Results: The estimates of intake obtained from the reference method were comparable to those obtained from the modified 24 h recall method for energy (7795 (sp. 1841) kJ (1863 (sp. 440) kcal) v. 7615 (sp. 1824) kJ (1820 (sp. 436) kcal), respectively), protein (48·6 (sp. 12·9) g v. 45·3 (sp. 12·6) g, respectively) and fat (35·3 (sp. 16·6) g v. 36·0 (sp. 14·2) g, respectively). Significant correlation was observed between the estimates obtained by the two methods for energy (0·75, P < 0.001), protein (0·71, P < 0.001) and fat (0·56, P < 0.001) and differences in nutrient intake did not reveal any systematic bias. When compared with the reference method, the modified method showed >80% sensitivity and specificity for identifying inadequate maternal energy intakes.

Conclusions: Simple modifications to conventional methods backed by understanding of community specifics and nutritional peculiarities are of immense importance in obtaining objective estimates of daily nutritional intakes of individuals in free-living populations. The approach would be adaptable in similar settings in other developing countries.

Keywords India Maternal nutrition 24 h Dietary recall Validation

Despite the wide range of techniques available for dietary assessment, ranging from questionnaires to weighed records to biological markers, no method is universally the 'best' or 'ideal'. At best there may be 'preferred' methods for particular purposes of the end of the end of the particular purposes. For example, in epidemiological studies the diet history method is considered preferable; while for obtaining the average level of usual dietary intake the 24 h recall method is used, although it is known to underestimate. However, in situations where maternal intakes are to be examined in relation to birth outcomes, the level of accuracy required in estimating dietary intakes is considerably high. Additionally, such methods should be simple to administer and also should consider the convenience and comfort of the individual whose intake is to be assessed.

Conventional dietary assessment of an individual requires information on three aspects, i.e. correct recall of the foods consumed, their portion sizes and the nutrient contents of the foods. Several errors are introduced at each of these stages, resulting in large random deviations from the true mean. For example, random errors due to the use of food tables are reported to be in the range of 2% to 20%, whereas errors involved in estimating the weights (portion sizes) of foods eaten are reported to be between 20% and 30%. However, the more serious error may be the recall of exactly which foods are consumed in a day, which is known to range from 4% to $400\%^{(5)}$. Thus obtaining accurate intake at individual level is a most difficult task and requires a high degree of skill, care and dedication on the part of the observer. Clearly, the need

IP address: 152.78.10.12

*Corresponding author: Email raoari@yahoo.com

MBRIDGE JOURNALS

²Diabetes Unit, KEM Hospital Research Centre, Pune 411 011, India

2 S Rao et al.

for modifications in conventional methods that will reduce these errors effectively is beyond doubt.

In rural communities like those in India, illiteracy in women prevents the use of food diaries or self-weighing methods commonly used in developed countries. Similarly, dietary habits and even food preparations are culture-specific and as such estimates of intake obtained by conventional methods are likely to be far from precise. It is therefore essential that community-specific considerations be incorporated to obtain objective estimates of individual intakes. In particular, objectivity in estimating the portion size and nutrient content of cooked foods needs to be attempted. In the present paper, we describe community-specific modifications to the conventional 24 h recall method for studying the dietary intake of rural pregnant women in relation to birth outcome. However, all dietary assessment methods rely more or less on information supplied by an individual and therefore independent validation is needed. We have therefore validated the modified method by comparing the estimates of intakes with those obtained from weighed records in an observer follow-up study.

Materials and methods

The current methodology was developed during the prerecruitment phase of a prospective study planned in six villages, 40–50 km from Pune City, that aimed to examine the relationship of maternal dietary intake with birth outcome. Ethical approval was given by the KEM Hospital Ethics Committee, and permission was obtained from local village leaders. Forty-one pregnant women were selected from the study villages. We were not able to select them randomly as participation depended on their (and their families') willingness to be followed closely from morning until late evening. The socio-economic information collected initially showed high levels of illiteracy (31%). The rural community comprised families (75%) engaged in subsistence farming on either their own small landholding or other farms as labourers. Most rural women were busy with childcare, laborious domestic work and, in addition, farming work and did not have time for lengthy interviews by researchers, nor did they like the weighing or handling of food by an outsider. Thus a new approach was undertaken, with the following components.

Focus group discussions

Initially, we conducted focus group discussions (FGD) for understanding the community, even before developing the tool for the dietary survey. Discussions were focused on typical dietary patterns, staple foods, meal frequencies, foods eaten on festivals or on days of fasting, foods specifically eaten or avoided during pregnancy, and foods available outside the home. FGD thus provided insight into the nutritional knowledge and practices of the rural mothers, the typical local names of various food preparations and food taboos, especially during pregnancy. The valuable information obtained from FGD about such community specifics was useful for incorporating appropriate modifications into the conventional 24 h recall method. Additionally, the information was also found useful while interviewing the women for 24 h recall of daily intake (Fig. 1).

Pilot study

In addition to FGD, a pilot investigation was undertaken on thirty pregnant women to understand the variations in portion sizes as well as nutrient contents of staple foods consumed by mothers in the study area. We recorded the actual weights of major food items such as roties (wheat/bajra/sorghum bread), rice and dhal/vegetables in each house. It was observed that women were remarkably

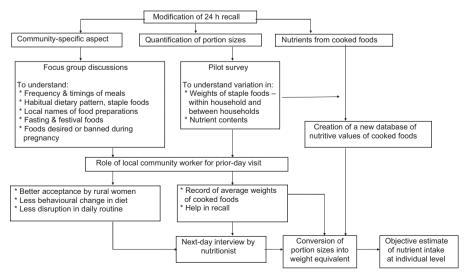


Fig. 1 Flow chart showing the various steps in modifying the conventional 24 h recall method

http://journals.cambridge.org

Downloaded: 20 Mar 2009

consistent in making roties of similar size, as the weight of roties within a household varied negligibly (CV = 3%). However, there was a large between-household variation (CV = 22%) in the weight of roties. Furthermore, in the case of cooked items like rice (CV = $28\cdot5\%$), dhal (CV = $33\cdot6\%$) and vegetables (CV = $39\cdot9\%$), the variation was even larger. Unlike roties, within-household variations in preparations of vegetables (dry or with gravy) also existed and, as such, an average weight (of three servings) for each food item was necessary for each household. Therefore, although the rural diet appeared outwardly monotonous, large between- and within-household variations in the serving size of staple foods were prevalent.

In the pilot study, about eighty food samples were analysed in the laboratory for their energy and protein content to examine between- and within-household variations in the nutrient content of major foods. Despite the fact that samples were taken from different households, the variation in energy content (per $100\,\mathrm{g}$) in roties from household to household was relatively small (CV = 5– $10\,\mathrm{g}$). This small exercise revealed a need for a database on nutrient contents of commonly consumed food items at village level because a database on the nutritive values of Indian foods (cooked) was not available. Use of such a database would reduce errors due to the use of different food tables in estimating nutrient intakes (Fig. 1).

Role of community workers

Local village girls, educated up to the 10th standard (above age 16 years), were appointed as community workers (CW). This was necessary because local girls were more acceptable to the rural women and thus helped in overcoming their reluctance for weighing and handling of food by outsiders. They were trained to use food scales for recording the average weights of roties and food servings. For recording such weights, they visited the women before each meal on the day prior to that scheduled for the 24h recall. On the following day, the woman was interviewed by one of four nutritionists, using a 24h recall questionnaire, to record portion sizes of roties and servings of rice, dhal and vegetables, in chronological order from morning until dinner time. Weights recorded by the CW were then applied to these portion sizes to quantify intakes of each food item. This prior-day visit of CW helped in converting portion sizes into their weight equivalents and also helped the recall of the mothers on the following day.

Creation of food tables

The existing databases available for nutritive values pertain to only raw foods⁽⁶⁾ and were used to estimate the nutrient content of raw foods consumed (such as milk and fruit). In order to create a database of nutrient contents for cooked foods, we collected from each village ten to twenty-five samples of major food items such as roties,

Downloaded: 20 Mar 2009

rice and dhal, and at least three samples for vegetable preparations. For this purpose, CW were trained to collect representative samples from each household for laboratory analysis.

A laboratory oven was installed in a central village research centre and food samples were dried at 100°C for 12h, weighed, dried for a further 4-6h and then re-weighed to ensure that all moisture had been removed. The dried samples were packed individually in air-tight bottles and transported to Pune for laboratory analysis. Protein was estimated by the micro Kjeldhal method using the 1030 Kjeltec autoanalyser system. Fat was estimated using the Soxhlet method in which food samples were subjected to continuous extraction in diethyl ether for 18 h⁽⁷⁾. Carbohydrates were estimated by subtraction. Analysis of 1227 food samples was done to obtain a database of macronutrient values for 288 distinct food items commonly consumed in this rural community. This database was useful for estimating daily intakes of energy, protein, carbohydrate and fat. It helped to avoid errors involved due to use of food tables and was a useful addition for obtaining precise estimates of maternal intakes.

Validation of the modified 24 h recall method

The modified 24 h recall method thus developed was validated against a 'reference' method. In the 'reference' method women were followed from early morning until dinner time by a nutritionist and all foods eaten by the woman were weighed using Ishida scales (5 g LC). A sample of each food item consumed (25% of identical portions of food by weight) was collected in an air-tight plastic container, making composite samples for each women. Thus, for each woman, the foods eaten up until lunch time were pooled together in one composite and foods eaten thereafter until dinner time were pooled to form a second composite sample. These samples were analysed in the laboratory using the methods described above.

On the same day, CW recorded the average weight of roties as well as servings of each food item prepared in the household as part of her routine work. The women were interviewed the next day, by a different nutritionist, for recording the consumption in terms of servings using the modified 24h recall method. This was helpful to validate the data recorded by CW.

Statistical methods

Mean intakes estimated by modified 24h recall were compared with those from the reference method using paired *t* tests. Association between the two was examined with the help of correlation coefficients and regression analysis. Bland–Altman plots⁽⁸⁾ were examined to assess systematic or differential bias in the two methods. We compared intakes in our study with the dietary allowances recommended by the Indian Council of Medical Research⁽⁹⁾ and calculated the sensitivity and specificity of the test method for identifying inadequate dietary intakes.

4 S Rao et al.

Results

In estimating the daily intake of individuals, it is essential in the first instance to know correctly the foods consumed in a day. This depends on the accuracy of the 24 h recall of the individual. We therefore examined, for each women, the foods listed in the 24h recall and the corresponding information recorded by an observer for the reference method (Table 1). This comparison was done for major food groups. It was observed that over 95% of the women were able to recall correctly the staple food items they consumed, such as roti, rice and vegetables. However, for foods like snacks, foods consumed on fasting days and fruits, which are not items of the daily meal, recall accuracy was in the range of 65% to 85%. One cannot deny that there could be error due to false reporting of items which are not actually consumed. Although such errors are beyond our control, they were of negligible order (one case out of forty-one).

Second, comparison for portion sizes was done by comparing the actual weights of consumed foods (reference method) with the estimates obtained using average weights recorded by the CW (modified 24 h recall method), as shown in Table 2. It can be observed that the

difference was not significant for any food item. This shows that the average weights of food items recorded by CW on the day prior to the interview were able to estimate adequately the weights of portion sizes of foods recorded in the 24 h recall.

Finally, the total daily intake estimated by the reference method and the modified 24 h recall method were compared for major macronutrients (Table 3). It can be noted that mean energy and protein intakes were lower compared with the reference method by only 2–6% while fat intakes were almost the same. None of the differences were statistically significant when compared by the paired t test. Correlation coefficients between the estimates of daily intakes obtained by the two methods were significant, showing a high degree of association. These findings suggest that modifications incorporated in the 24 h recall substantially improved the accuracy of the estimates of maternal intakes.

Although the above analysis indicated concordance between the two estimates obtained by the two methods, it was not known whether any systematic bias existed. Therefore Bland–Altman plots (Fig. 2) were obtained for energy, protein and fat. These revealed that differences in the two methods were random and did not exhibit any

Table 1 Recall of various food items by respondents in comparison with the reference method: pregnant rural Indian women (*n* 41), pre-recruitment phase of the Pune Maternal Nutrition Study

	Women reporting co				
	Reference method	24 h recall		False reporting	
Food item	n	n	%	n	%
Roti/chapati	41	40	97.6	1	2.4
Rice	23	23	100.0	_	
Pulses	38	36	94.7	_	
Leafy vegetables	10	10	100.0	_	
Other vegetables	20	20	100.0	_	
Milk products/eggs	13	13	100.0	_	
Fruits	16	14	87.5	1	2.4
Fasting foods	8	7	87.5	_	
Snacks	23	16	69.6	1	2.4

Table 2 Weight of various food items obtained by the two methods: pregnant rural Indian women (n 41), pre-recruitment phase of the Pune Maternal Nutrition Study

		Weight (g) of food consumed				
		Reference	e method	Modified 24 h	recall method	
Food item	No. of women	Mean	SD	Mean	SD	Significancet
Roti	32	284.8	177-9	300-2	189-5	NS
Chapati	18	138.3	90.8	124.5	88.5	NS
Rice	17	201.8	95.7	170.4	94.5	NS
Dhal	34	140.5	99.5	123.3	73.9	NS
Leafy vegetables	8	61.9	41.1	60.6	58.6	NS
Other vegetables	24	103.7	65.4	102.3	72.3	NS
Milk products/egg	7	151.4	63.7	149.0	37.7	NS
Fruits	14	79.0	66.7	73.9	67·1	NS
Fasting foods	7	238.3	106.5	221.3	70.9	NS
Snacks	23	63.4	42.8	65.0	37.2	NS

 $[{] t t}$ Difference between the two methods tested using the paired t test.



http://journals.cambridge.org Downloaded: 20 Mar 2009 IP address: 152.78.10.12

-20

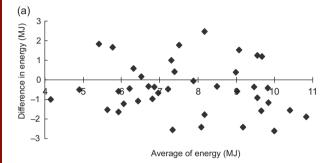
-30

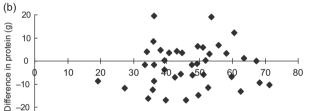
Table 3 Comparison of nutrient intakes by the two methods: pregnant rural Indian women (n 41), pre-recruitment phase of the Pune Maternal Nutrition Study

	Reference method		Modified 24 h recall method		Deviation from reference			
Nutrient	Mean	SD	Mean	SD	Mean	SD	Significancet	r
Energy (kJ) Energy (kcal) Protein (g) Fat (g)	7795 1863 48·6 35·3	1841 440 12·9 16·6	7615 1820 45·3 36·0	1824 436 12·6 14·2	179 42·8 2·70 –0·26	203 48·5 1·53 2·30	NS NS NS NS	0·75** 0·75** 0·71** 0·56**

Correlation was significant: **P < 0.01.

†Difference between the two methods tested using the paired *t* test.





Average of protein (g)

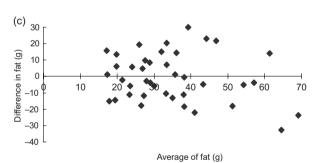


Fig. 2 Bland-Altman plots comparing the reference method and the modified 24 h recall method for: (a) energy (r = -0.0987); (b) protein (r = -0.0254); and (c) fat (r = -0.1473)

systematic bias. In particular, the modified method was capable of classifying individuals correctly into the same third of the intake distribution obtained by the standard method, thus showing good association between the two methods (P = 0.03 for energy, P = 0.005 for protein and P = 0.03 for fat, χ^2 test).

For the assessment of a method as a whole, it is advisable not to depend on the correlation coefficient alone, but to calculate some kind of misclassification matrix for all categories of intake⁽¹⁰⁾. Maternal intakes were therefore examined by the adequacy (or otherwise) of nutrients and data analysed to examine the sensitivity and specificity of the modified method (Table 4). It can be observed that the modified method was sensitive (85%) to identify energy as well as protein inadequacy in maternal intakes. It also showed reasonably good specificity (82% for energy and 63% for protein) and indicated a lower risk of classifying wrongly the maternal intakes as inadequate when they are actually adequate by the standard method. Thus the modified method was found satisfactory even in these aspects.

Discussion

Dietary assessment is an inherent part of most nutrition investigations and as such is of concern for every nutritionist. Despite a wide range of techniques available for the assessment of dietary intake, associations of diet with health are often observed to be weak. In particular, despite overwhelming evidence for a relationship between maternal weight changes and birth weight, it is still to be shown that these associations followed from diet⁽¹¹⁾. One of the ways for improvement is to make the existing techniques more sensitive to community specifics, as there is a large variation from community to community with respect to staple foods, their preparations and dietary habits. Unlike Western communities, mothers from poor communities in rural India are often illiterate, not able to maintain their own food records, busy working on farms making less time available for interviews, rarely consume market foods and have strong food taboos especially in pregnancy - all of these facts need consideration in developing appropriate techniques for assessment of maternal intakes. In the present paper, we describe modifications incorporating such community specifics into the conventional 24 h recall method and the validation of the same.

Initial FGD were extremely useful for devising the questionnaire for the 24 h recall. Our results showed that a prior-day visit by a CW contributed considerably in reducing errors in several ways. It was helpful in overcoming



6 S Rao et al.

Table 4 Sensitivity and specificity of the modified method with regard to adequacy of energy and protein intakes: pregnant rural Indian women (*n* 41), pre-recruitment phase of the Pune Maternal Nutrition Study

	Reference method					
	Ene	ergy	Protein			
Modified 24 h recall method	<70 % RDA	>70 % RDA	<70 % RDA	>70% RDA		
<70 % RDA	16	4	14	9		
>70 % RDA	3	18	3	15		
Total	19	22	17	24		
Sensitivity	16/19 = 84·2 %	_	14/17 = 82·4 %	_		
Specificity	_	18/22 = 81.8%	_	15/24 = 62.5 %		

RDA, recommended dietary allowance.

the reluctance of the rural mothers, for getting average weights for food items cooked on that day, and provided help for the actual 24 h recall. In maintaining a food diary there is always a risk that the subject will alter his normal diet, while in the interview method it is easier for the subject to make an incorrect statement about his food habits⁽¹²⁾.

Validation in different settings (4,13-15) has been confined to weighed records only and has not taken into consideration the nutrient content of foods consumed. Creation of a database on the nutrient content of commonly consumed foods in the rural community therefore was an additional feature of our approach which reduced the errors due to the use of food tables. Further, the use of food tables needs the weights of raw ingredients as well as the final cooked weight of each food preparation for computing conversion factors to estimate the individual's intake of raw ingredients. This was not feasible in rural conditions and, as laboratory estimations are more precise than those obtained by food tables, the modified method suggested here offered objectivity in the final estimates of daily intake of an individual. It is worthwhile to mention that the modified method was not compared with the conventional 24 h recall method, which is known to have errors, but was compared only with the 'reference' method, i.e. weighing method, which ensured the superiority of the modified method in obtaining objective estimates of daily intake in field studies.

Validity describes the degree to which a dietary method measures what it purports to measure⁽¹⁶⁾, and no one measure alone can determine the validity of a method. The best approach is to look at several such measures for confirmation of results⁽¹⁰⁾. We used several checks in validating our approach. First, the mean energy and protein intakes (7615 kJ (1820 kcal) and 45·3 g, respectively) obtained by the modified method compared well with those obtained by the reference method (7795 kJ (1863 kcal) and 48·6 g, respectively). Second, correlation analysis showed high values of correlation coefficients, indicating good association between the modified method and the reference method, and also ensured that the relative ranking of maternal intakes was similar by the

two methods. Additionally, Bland–Altman plots of estimates by the two methods ensured the absence of systematic bias. Third, our results showed that the method developed had high sensitivity and specificity with regard to identifying inadequate maternal intakes. This observation in fact ensures that objective assessment of maternal intakes is possible in free-living populations.

The method was used to estimate the dietary intakes of rural pregnant mothers in the main study. It was observed⁽¹⁷⁾ that energy and protein intakes of the rural mothers were low in early (7.4 (sp 2.1) MJ and 45.4 (sp 14·1) g, respectively) as well as late gestation (7·0 (sp 2·0) MJ and 43.5 (sp. 13.5) g, respectively). However, they were comparable to the observations from other Indian studies (18,19). The 24h recall is known to underestimate the individual's intake⁽⁴⁾. Estimate of under-reporting using the cut-off of $1.2 \times BMR^{(20)}$ was 23% when BMR was estimated from the FAO/WHO/United Nations University equation⁽²¹⁾. It has been shown⁽²²⁾ that the measured BMR of even well-nourished Indian women is lower than that predicted by this equation. For the rural undernourished mothers (average body weight 42.0 kg) in the present study, actual BMR would be lower still. Therefore the above percentage cannot solely be attributed to under-reporting and may indicate genuinely low intakes in these rural Indian women.

Our study underscores that simple modifications to conventional methods backed by understanding of community specifics and nutritional peculiarities are of immense importance in obtaining objective estimates of daily intakes of individuals in free-living populations. The approach would be adaptable in other communities in India and in other developing countries where illiteracy in women is a major obstacle to using food diaries or self-weighing methods commonly employed in developed countries.

Acknowledgements

We acknowledge the help of the Director, Agharkar Research Institute, for providing the necessary facilities to



carry out this research work. Thanks are also due to field staff for collecting the data. We declare that there is no conflict of interest. S.R. was responsible for conceptualizing and writing the manuscript; A.N.K. was responsible for data collection and data analysis; S.R.J. was responsible for the nutrient estimation of food samples; C.S.Y. was one of the Principal Investigators of the collaborative study. Financial support for the study was given by the Wellcome Trust, London, UK and the Medical Research Council, UK.

References

- Barrett-Connor E (1991) Nutrition epidemiology: how do we know what they ate? Am J Clin Nutr 54, Suppl., s182–s187.
- Beaton GH, Milner J, McGuire V, Feather TE & Little JA (1983) Source of variation in 24-hr dietary recall data: implications for nutrition study design and interpretation of carbohydrate sources, vitamins and minerals. Am J Clin Nutr 37, 986–995.
- McGee D, Rohdas G, Hankin J, Yano K & Tillotson J (1982) Within person variability of nutrient intake in a group of Hawaiian men of Japanese ancestry. Am J Clin Nutr 36, 657–663.
- Borrelli R, Cole TJ, DiBiase G & Contaldo F (1989) Some statistical considerations on dietary assessment methods. Eur J Clin Nutr 43, 453–463.
- 5. Bingham SA (1987) The dietary assessment of individuals; methods, accuracy, new techniques and recommendations. *Nutr Abstr Rev (Ser A)* **57**, 705–742.
- Gopalan C, Rama Sastri BV & Balasubramanian SC (1994) Nutritive Value of Indian Foods. Hyderabad: National Institute of Nutrition, Indian Council of Medical Research.
- Raghuramulu N, Madhavan K & Kalyanasundaram S (1983)
 A Manual of Laboratory Techniques. Hyderabad: National Institute of Nutrition, Indian Council of Medical Research.
- Bland JM & Altman DG (1986) Statistical methods for assessing agreements between two methods of clinical measurement. *Lancet* i, 307–310.

- Indian Council of Medical Research (1987) Recommended Dietary Intakes for Indians. Hyderabad: Indian Council of Medical Research.
- Bellach B (1993) Remarks on the use of Pearson's correlation coefficient and other association measures in assessing validity and reliability of dietary assessment methods. Eur J Clin Nutr 47, Suppl., s42–s45.
- Susser M (1991) Maternal weight gain, infant birth weight and diet: causal consequences. Am J Clin Nutr 53, 1384–1396.
- Bingham SA (1991) Limitations of various methods for collecting dietary intake data. Ann Nutr Metab 35, 117–127.
- Chanpagne CM, Boudreau MD, Wozniak PJ & Howat PM (1994) Evaluation of food record and length of food record vs 24-hr recall in dietary assessment of energy intake. Am J Clin Nutr 59, s286 (abstr).
- Korvetti RL & Knuts LR (1985) Validity of 24-hr dietary recall. J Am Diet Assoc 85, 1437–1442.
- Bull NL, Wheeler EE & Gatenby SJ (1991) A combination of method of dietary survey – report of a field trial. J Hum Nutr Diet 4, 207–217.
- Gibson RS (1990) Validity in dietary assessment: a review. *J Can Diet Assoc* 51, 275–280.
- 17. Rao S, Yajnik CS, Kanade AN, Fall CHD, Margetts BM, Jackson AA, Shier R, Joshi SR, Rege S & Lubree H (2001) Intake of micronutrient-rich foods in rural Indian mothers and size of their babies at birth (Pune Maternal Nutrition Study). J Nutr 131, 1217–1224.
- Rawtani L & Varma M (1989) A study of nutritional status and food practices of the pregnant and lactating women residing in selected desert areas of Jodhpur. *Indian J Nutr Diet* 26, 304–310.
- Vijayalaxmi P & Lakshmi RN (1985) Reproductive performance of expectant mothers. *Indian J Nutr Diet* 22, 36–41.
- Goldberg GR, Black AE, Jebb SA, Cole TJ, Murgatroyd PR, Coward WA & Prentice AM (1991) Critical evaluation of energy intake data using fundamental principles of energy physiology: 1. Derivation of cut-off limits to identify underrecording. Eur J Clin Nutr 45, 569–581.
- Food and Agriculture Organization of the United Nations/ World Health Organization/United Nations University (1985) Energy and Protein Requirements. Expert Consultation Report. WHO Technical Report Series no. 724. Geneva: WHO.
- 22. Piers LS & Shetty PS (1993) Basal metabolic rates of Indian women. *Eur J Clin Nutr* **47**, 586–591.

IP address: 152.78.10.12

Downloaded: 20 Mar 2009